









Aviation Plugs, Sockets, Cable Assemblies & Spares

LPA Group has over 70 years experience in power connection solutions for the aviation sector. The company has an ethos of designing and manufacturing products offering high reliability, with low maintenance and life cycle costs.

LPA's worldwide network of customers comprises of major UK and international airports, OEMs, specialist aviation suppliers and the military. We recognise the importance of reliable power systems in these dynamic environments and ensure our range of power connector and cable harnesses can exceed these demanding expectations.

LPA's aviation products are designed to support the efficiency and safety of the ground handling staff and GPU equipment in use on airport aprons.

Our aviation connector range is designed and manufactured to ISO 461-1, ISO 461-2, BS 43 173 part 1. LPA is EN 9100, ISO 9001 and ISO 14001 certified.

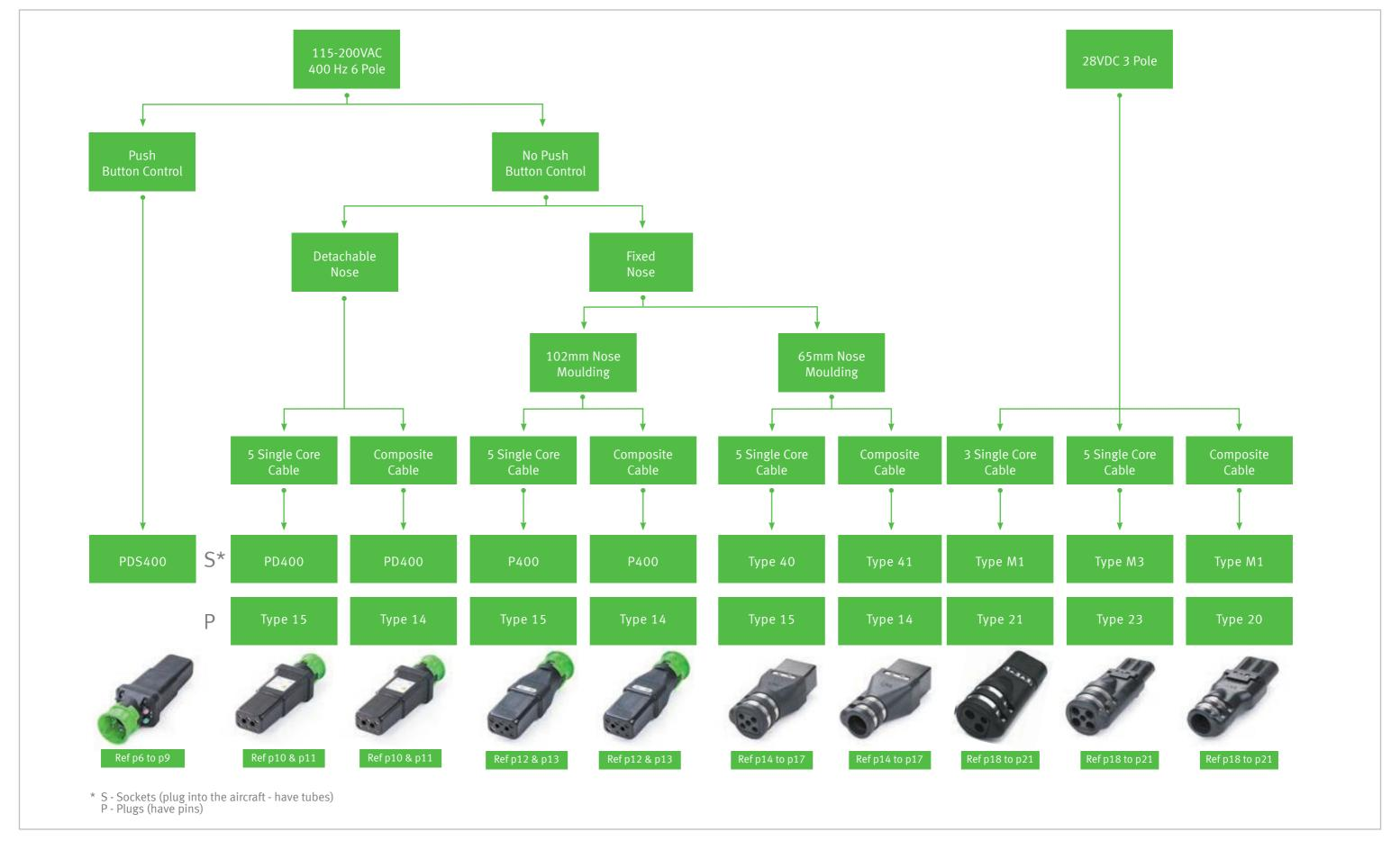




115 - 200VAC 400 Hz 6 Pole & 28VDC 3 Pole Connectors.

- Plane Power 400 Hz connectors and 28VDC plugs and sockets
- External components are manufactured from impact, abrasion and chemically resistant, thermally stable polymers
- Modular connector construction.
 Replacement parts include noses, handles, switches, LED's and contact tubes
- IP66 and IP67 rated (no filler required with Plane Power connectors - independent IP certificate available on request)
- Suitable for a wide range of composite and single core cables

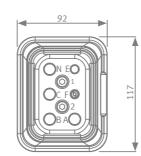
Socket/Plug Selector

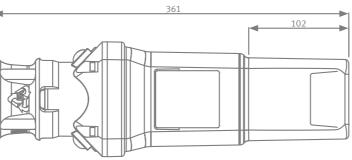





PDS400 Connector (400 Hz)







All dimensions in mm



Detachable front nose & push button controls.

The PDS400 connector comes with detachable front nose and push-button controls.

Features

- Configurable to meet customer requirements
- Low maintenance
- Impact resistant
- External components manufactured from impact, abrasion and chemically resistant, thermally stable polymers
- Detachable power/control contacts and contact insulator (nose) are easy to maintain and replace
- LEDs and push-button switches are individually replaceable
- Suitable for a wide range of composite and single core 400 Hz cables
- Exterior replaceable handle/strain relief system
- IP66 & IP67 rated (filler not required)

Technical information:

- High conductivity silver plated copper contacts
- Configurable switches and LEDs to provide control and indication of connector usage
- Micro-switch (replaceable) located within the 'F' contact provides a signal once the connector has been inserted 90% into the mating receptacle (optional feature)
- Optional temperature sensors fitted to A, B and C contacts can prevent overheating if wired correctly into Power Supply
- Switch 'boots/hoods' provide ingress protection for the external faces of the switches
- Nominal voltage: 115/200 V, 400 Hz
- Current carrying capacity (cont): 450 A (power), 35 A (control)
- Current overload: 1500 A for 1 min (nower)

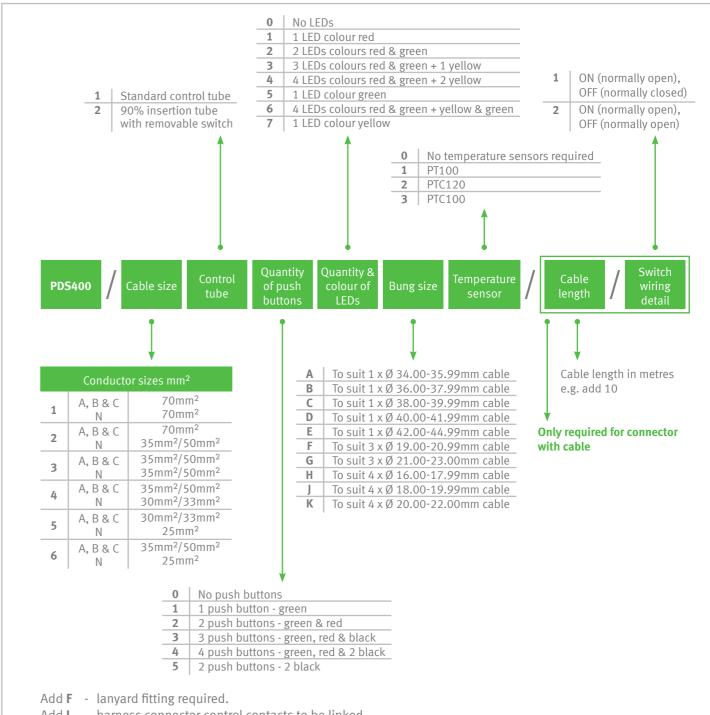
- High-voltage test: 4000 V
- Operating temperature: -25°C to +90°C (includes temperature rise)
- Mating forces: As per ISO 461 1
- Weight: 2.5 kg
- Applicable standards: ISO 461-1, ISO 461-2, BS 4G 173-1, VG 96966-1, MIL-C-7974D
- Compatibility: Mates with ISO 461-2 and MS90362 receptacles



PDS400 Connector (400 Hz)



Part Number Configurator



Add L - harness connector control contacts to be linked.

Add N - harness connector neutral rupture to be wired.

Add LN - harness connector contacts linked + neutral rupture to be wired.

Example codes:

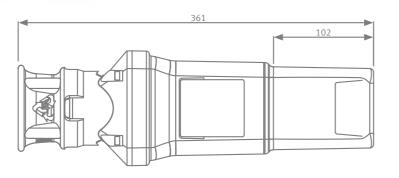
PDS400/2143C2 - Cable size 70mm² A, B & C, 35/50mm² neutral, standard control tube, 4 push buttons, 3 LEDs, bung to suit cable size 1 X ø 38.00 – 39.99mm, PTC120 temperature sensors.

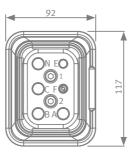
PDS400/2240J0/10/1 - Cable size 70mm² A, B & C, 35/50mm² neutral, 90% insertion tube, 4 push buttons, 0 LEDs, bung to suit cable size 4 x ø 18.00-19.99mm, no temperature sensor, 10m cable, switch wiring ON (Normally open) OFF (normally closed).



PD400 Connector (400 Hz)

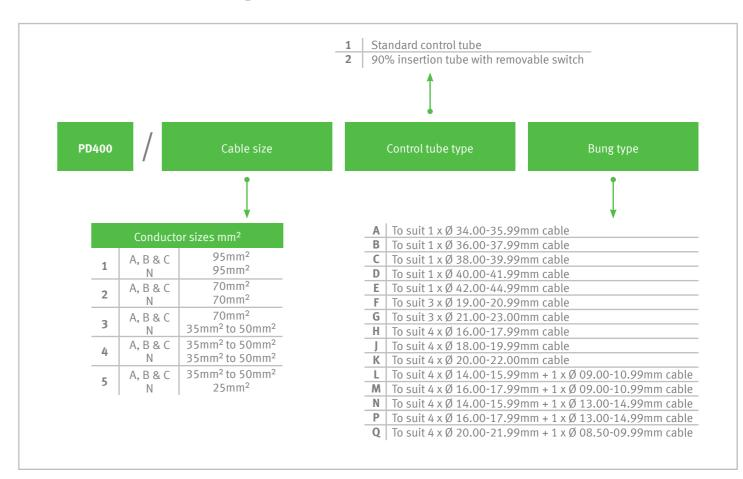






All dimensions in mm

Part Number Configurator



Supplied with detachable front nose.

The PD400 connector is supplied with a detachable nose & replacement front contacts.

Features:

- Detachable power/control contacts and contact insulator (nose) are easy to maintain and replace
- Suitable for a wide range of composite and single core 400 Hz cables
- External components manufactured from impact, abrasion, and chemically resistant, thermally stable polymers
- Exterior replaceable handle/strain relief system
- IP66 & IP67 rated (no filler required)

Technical information:

- High conductivity silver-plated copper contacts
- Micro-switch (replaceable) located in F contact provides an indication once the connector has been 90% inserted into the mating receptacle (optional feature)
- Nominal voltage: 115/200 V, 400 Hz
- Current carrying capacity: 450 A (power), 35 A (control)
- Current overload: 1500 A for 1 min (power)

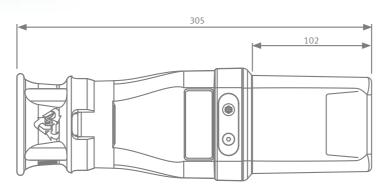
- High-voltage test: 4000 V
- Operating temperature: -25°C to +90°C (includes temperature rise)
- Mating forces: As per ISO 461-1
- Weight: 2.30 kg
- Applicable standards: ISO 461-1, ISO 461-2, BS 4G 173-1, VG 96966-1, MIL-C-7974D
- Compatibility: Mates with ISO 461-2 and MS90362 receptacles

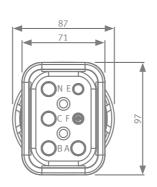
11



P400 Connector (400 Hz)

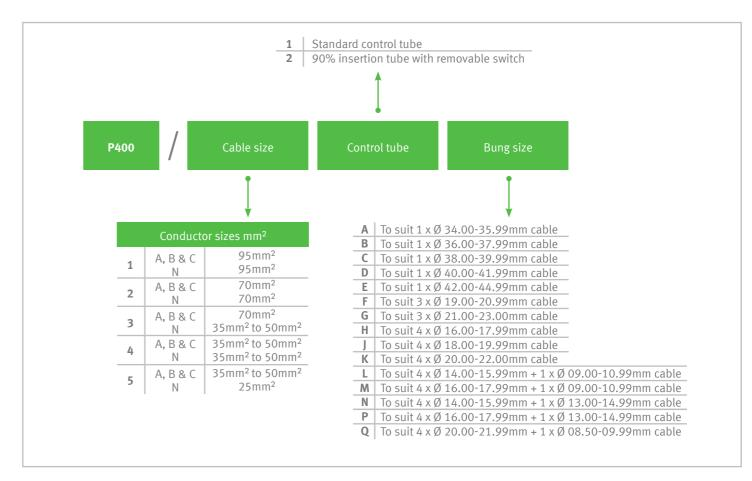






All dimensions in mm

Part Number Configurator



Supplied with fixed electrical contacts.

The P400 connector comes with fixed electrical contacts, providing a cost-effective connection system to power aircraft.

Features:

- Easy connection to cable
- Low maintenance
- External components manufactured from impact, abrasion and chemically resistant, thermally stable polymers
- Suitable for a wide range of composite and single core 400 Hz cable
- Exterior replaceable handle/strain relief system
- IP66 & IP67 rated (filler not required)

Technical information:

- High conductivity silver plated copper contacts
- Nominal voltage: 115/200 V, 400 Hz
- Current carrying capacity: 450 A (power), 35 A (control)
- Current overload: 1500 A for 1 min (power)
- High-voltage test: 4000 V
- Operating temperature: -25°C to +90°C (including temperature rise)
- Weight: 2.45 kg

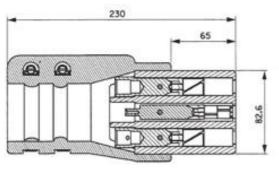
- Applicable standards: ISO 461-1, ISO 461-2, BS 4G 173-1, VG 96966-1, MIL-C-7974D
- Compatibility: Mates with ISO 461-2 and MS90362 receptacles

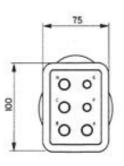
13

Short Nose Socket (400 Hz)









All dimensions in mm

5 Single Core Cable Types

Cable size mm²	Cable dia mm min/max	Socket order ref	Front half	Rear half	Power tube	Control tube	5 hole bung	Socket protection cap
			10	6				
4 X 95	14.5/18.0	40/1	28845	27589	27920	26374	28721	29598
4 X 95	18.0/21.0	40/2	28845	27589	27920	26374	18286	29598
4 X 70	14.5/18.0	40/3	27298	27589	26373	26374	28721	29598
4 X 70	18.0/21.0	40/4	27298	27589	26373	26374	18286	29598
4 X 50	11.0/14.5	40/5	27418	27589	27089	26374	27628	29598
4 X 50/35	14.5/18.0	40/6	27418	27589	27089	26374	28721	29598
4 X 50/35	18.0/21.0	40/7	27418	27589	27089	26374	18286	29598

Composite Cable Types

Cable size mm²	Cable dia mm min/max	Socket order ref	Front half	Rear half	Power tube	Control tube	Socket protection cap
			10	611			
4 X 95	44.0/52.0	41/1	28845	27592	27920	26374	29598
4 X 70	44.0/52.0	41/2	27298	27592	26373	26374	29598
4 X 50/35	34.0/43.0	41/3	27418	27236	27089	26374	29598





Fixed short nose 400 Hz socket.

Features:

- The front moulding on Type 40 & 41 sockets is shorter (65mm) than the other connectors (103mm)
- Rear assemblies complete with screw clips, clamping pates, nuts & bolts
- Front assemblies complete with power & control tubes
- Type 40 rear assembly, specify bung reference according to cable size
- Contacts can be either crimped or soldered
- Average weight: 2.3kg
- Exterior material: CSPE

Technical information:

■ 115-200VAC

Power components

- 450 amps, maximum continuous
- 1500 amps for maximum 1 minute

Control components

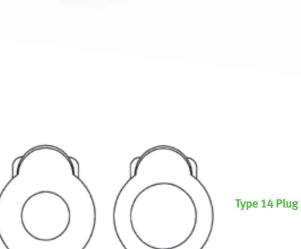
- 35 amps maximum continuous current
- Applicable standards: ISO 461-1, ISO 461-2, BS 45 173
- Compatibility: Mates with ISO 461-2

15

Connector Plugs (400 Hz)







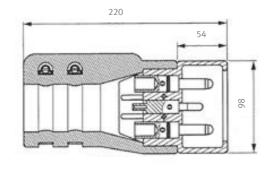


5 Single Core Cable Types

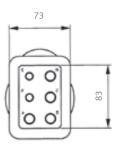
Cable size mm²	Cable dia mm min/max	Plug order ref	Front half plug	Rear half assembly	Power pin	Control pin	5 hole bung
			11:1		A	A	200
						50	200
4 X 95	14.5/18.0	15/1	28727	27589	28377	26675	28721
4 X 95	18.0/21.0	15/2	28727	27589	28377	26675	18286
4 X 70	14.5/18.0	15/3	27299	27589	26674	26675	28721
4 X 70	18.0/21.0	15/4	27299	27589	26674	26675	18286
4 X 50/35	11.0/14.5	15/5	28726	27589	27884	26675	27628
4 X 50/35	14.5/18.0	15/6	28726	27589	27884	26675	28721
4 X 50/35	18.0/21.0	15/7	28726	27589	27884	26675	18286

Composite Cable Types

Cable size mm²	Cable dia mm min/max	Plug order ref	Front half plug	Rear half assembly	Power pin	Control pin
			:::	II		5
4 X 95	44.0/52.0	14/1	28727	27592	28377	26675
4 X 70	44.0/52.0	14/2	27299	27592	26674	26675
4 X 50/35	34.0/43.0	14/3	28726	27236	27884	26675
3 X 35/50	34.0/43.0	14/5	-	27236	3 x 27884	26675
1 X 25					1 x 44388	
3 X 70	34.0/43.0	14/6	44959	27236	3 x 26674	26675
1 X 35/50					1 x 27884	
4 X 70	34.0/43.0	14/7	27299	27236	26674	26675



Type 14 Plug



All dimensions in mm

Features:

- Rear assemblies complete with screw clips, clamping plates, nuts &
- Front assemblies complete with power & control pins or tubes
- Contacts can be either crimped or soldered
- Available with protection cap (part number - 29598)

- Plug weight: 1.9kg
- Exterior material: CSPE

Technical information:

- High-voltage test: 4000 V
- Operating temperature: -25°C to +90°C (including temperature rise)

Power components

- 450 amps, maximum continuous
- 1500 amps for maximum 1 minute

Control components

 35 amps maximum continuous current

17

28VDC 3 Pole Connector





Supplied with fixed electrical contacts and split control contact.

Suitable for a wide range of composite, 3 or 5 core cable types.

Features:

- Composite, 3 or 5 single core harness entry
- Split control pins & tubes
- Square bung fitted with removable plug to accommodate control cable
- Rear assemblies complete with screw clips, clamping plates, nuts & bolts
- Front assemblies complete with power & control pins or tubes
- Single contacts can be either crimped or soldered (double contacts must be soldered).
- Average weight: plug 1.4kg, socket - 1.6kg
- Exterior material: CSPE

Technical information:

Power components

 450 amps, maximum continuous current 1500 amps for maximum of 1 minute

Control components

- 35 amps continuous current
- Applicable standards: ISO 461-1, ISO 461-2, BS 45 173
- Compatibility: mates with ISO 461-2

28VDC 3 Pole Connector



Composite Cable Types

Cable size mm²	Cable dia mm min/max	Socket order ref	Single end socket front	Rear half	Power tube	Plug order ref	Single end plug front	Rear half	Power pin
			1	11				0)	A
2 X 120	41/54	M1/A	28682	28703	28686	20/A	28711	28703	28707
2 X 95	41/54	M1/B	28683	28703	27920	20/B	28712	28703	28708
2 X 70	29/40	M1/C	28684	28701	26373	20/C	28713	28701	28709
2 X 50/35	29/40	M1/D	28685	28701	27089	20/D	28714	28701	28710

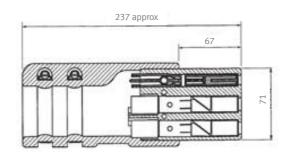
3 Single Core Cable Types

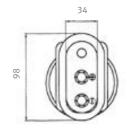
Cable size mm²	Cable dia mm min/max	Socket order ref	Single end socket front	Rear half	Power tube	3 hole bung	Plug order ref	Single end plug front	Rear half	Power pin	3 hole bung
				0))				20	11		
2 X 120	15.5/20.0	M1/1	28682	28723	28686	28678	21/1	28711	28723	28707	28678
2 X 120	20.0/24.5	M1/2	28682	28723	28686	28679	21/2	28711	28723	28707	28679
2 X 120	24.5/29.0	M1/3	28682	28723	28686	28680	21/3	28711	28723	28707	28680
2 X 95	15.5/20.0	M1/4	28683	28723	27920	28678	21/4	28712	28723	28708	28678
2 X 95	20.0/24.5	M1/5	28683	28723	27920	28679	21/5	28712	28723	28708	28679
2 X 95	24.5/29.0	M1/6	28683	28723	27920	28680	21/6	28712	28723	28708	28680
2 X 70	11.0/15.5	M1/7	28684	28723	26373	28677	21/7	28713	28723	28709	28677
2 X 70	15.5/20.0	M1/8	28684	28723	26373	28678	21/8	28713	28723	28709	28678
2 X 70	20.0/24.5	M1/9	28684	28723	26373	28679	21/9	28713	28723	28709	28679
2 X 50/35	11.0/15.5	M1/10	28685	28723	27089	28677	21/10	28714	28723	28710	28677
2 X 50/35	15.5/20.0	M1/11	28685	28723	27089	28678	21/11	28714	28723	28710	28678
2 X 50/35	20.0/24.5	M1/12	28685	28723	27089	28679	21/12	28714	28723	28710	28679

5 Single Core Cable Types

Cable size mm²	Cable dia mm min/max	Socket order ref	Double end socket front	Rear half	Double power tube	5 hole bung	Plug order ref	Double end plug front	Rear half	Double power pin	5 hole bung
				1)	Care Control of the C				1)		
4 X 70/95	14.5/18.0	M3/3	28704	28723	21362	28721	23/3	28717	28723	28715	28721
4 X 70/95	18.0/21.0	M3/4	28704	28723	21362	18286	23/4	28717	28723	28715	18286
4 X 50/35	11.0/14.5	M3/5	28705	28723	28706	27628	23/5	28718	28723	28716	27628
4 X 50/35	14.5/18.0	M3/6	28705	28723	28706	28721	23/6	28718	28723	28716	28721
4 X 50/35	18.0/21.0	M3/7	28705	28723	28706	18286	23/7	28718	28723	28716	18286

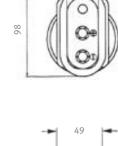
Socket

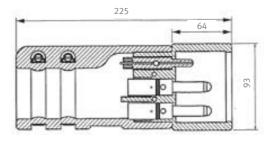




All dimensions in mm

21











Bespoke assemblies and cable harnesses to meet customer requirements.

Extension Harness (EH), Power Harness (PH) and Dual Harness (DH) options available.

Features:

- Composite, 3 single core or 5 single core cable options
- 115 200VAC 400 Hz and 28VDC
- Quick assembly using standard stock items
- Cable length can be specified
- Lanyard fitting option available

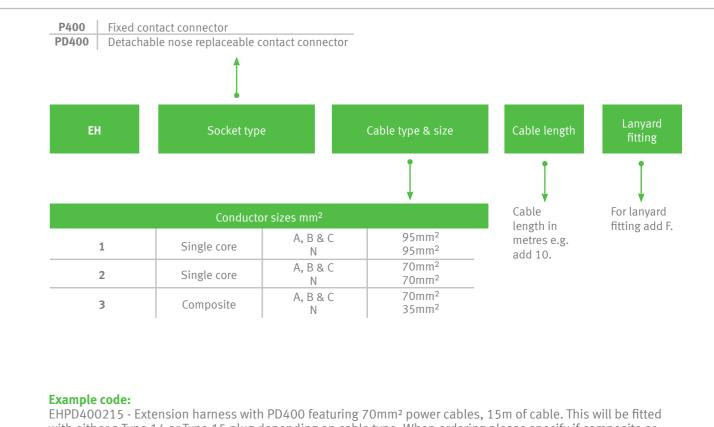


Extension Harness (EH)



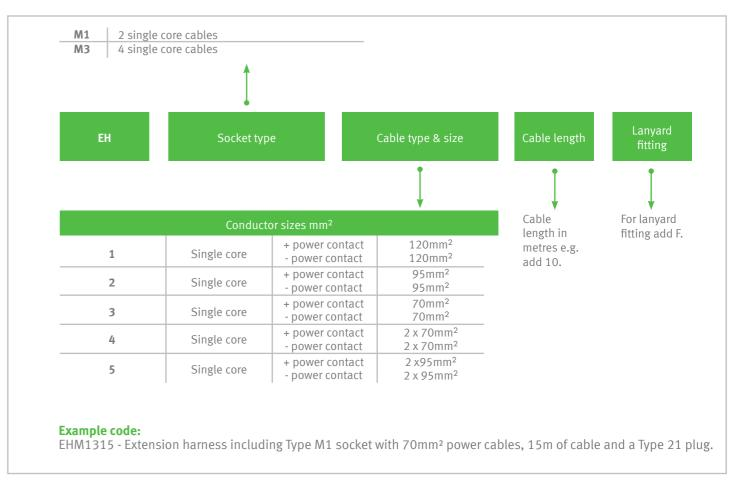
28VDC Single Core Extension Harness with M3 & Type 23

Part Number Configurator - 400 Hz



EHPD400215 - Extension harness with PD400 featuring 70mm² power cables, 15m of cable. This will be fitted with either a Type 14 or Type 15 plug depending on cable type. When ordering please specify if composite or multi core cable is required.

Part Number Configurator - 28VDC





400 Hz Composite

Cable Harness & PD400

Power Harness (PH)

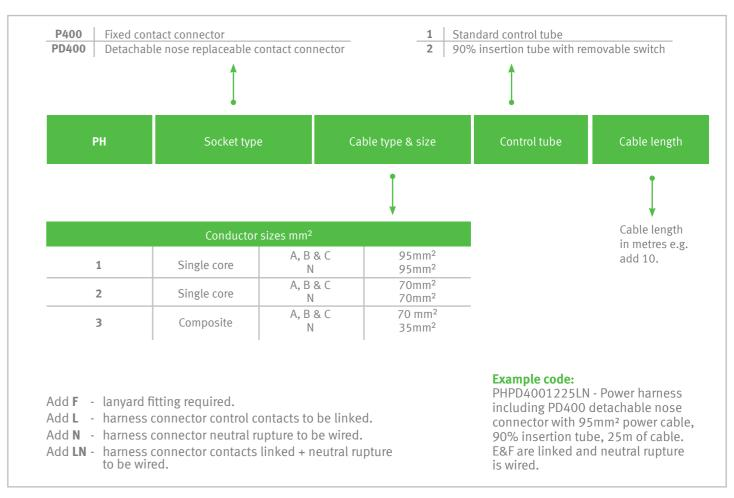


Cable Harness & P400

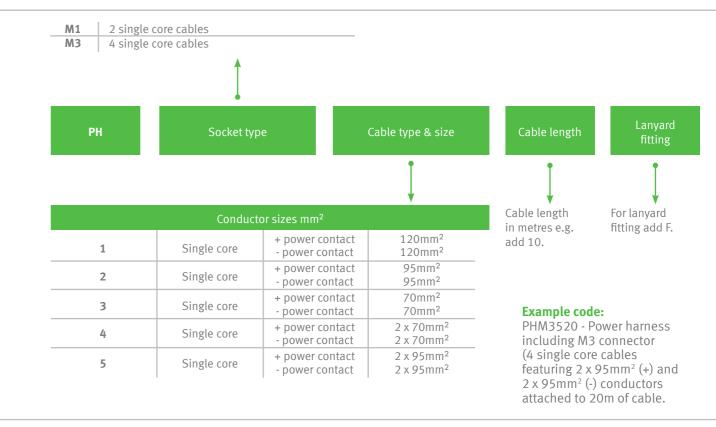


28VDC 5 Single Core Cable Harness & Type M3

Part Number Configurator - 400 Hz



Part Number Configurator - 28VDC



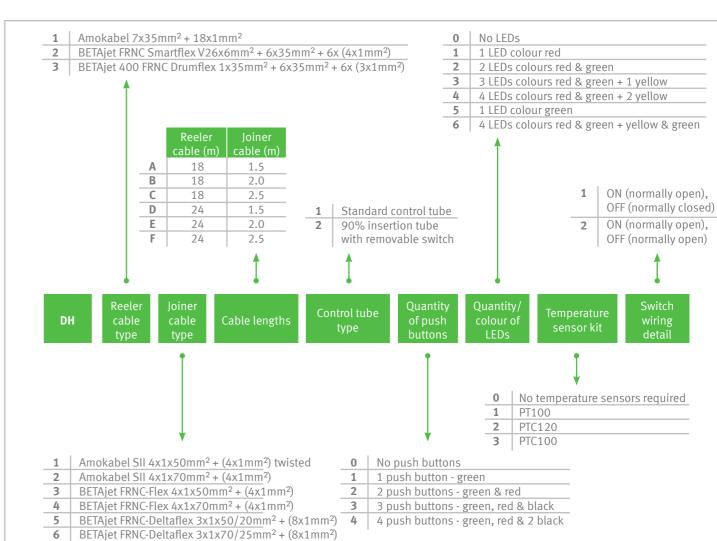


Dual Harness (DH)



Dual Harness with PJS400 & PDS400 complete with Exohook

Part Number Configurator



Add **F** - lanyard fitting required.

Add L - harness connector control contacts to be linked.

Add **N** - harness connector neutral rupture to be wired.

Additional reeler and joiner cable options may be possible.

Add LN - harness connector contacts linked + neutral

rupture to be wired.

Example codes:

DH36E23401LN - Dual harness including 24m of BETAjet 400 FRNC Drumflex 1x35mm² + 6x35mm² + 6x (3x1mm²) and 2.0m of BETAjet FRNC-Deltaflex 3x1x70/25mm² + (8x1mm²), 90% insertion tube in PDS400 socket, 3 push buttons (red, green and black), 4 LEDs (red, green, 2 x yellow), no temperature sensor, switch wiring ON (normally open) OFF (normally closed), connector contacts linked and neutral rupture wired.

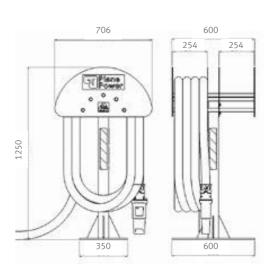
Cable Harness Storage Stand (PCR100)

Designed for use in the hanger or on the airport apron.

Features:

- 2 part bolted and welded aluminum construction
- Suits multicore and composite cables
- Holds 100kg per side (maximum)
- Bright yellow finish and fitted with high visibility reflective tape



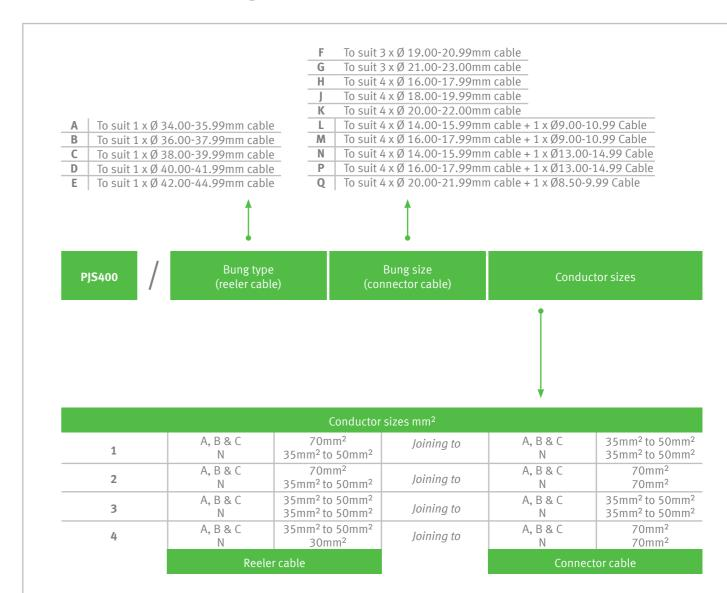




PJS400 Junction Sleeve (400 Hz)



Part Number Configurator



Example code:

PJS400/EH2 - This configuration joins single composite cable with outer diameter from 42.00mm to 44.99mm with conductor sizes of 70mm² (A, B and C) and 35-50mm² (neutral) to 4 single core cables with outer diameters of 16.00-17.99mm with conductor sizes of 70mm² (A, B and C) and 70mm² (neutral).

The PJS400 Junction Sleeve (400 Hz) is designed to connect composite cable to multicore cable. Configured to meet customer requirements, it is low maintenance and impact resistant.

Features:

- Provides safe and robust connection of differing cable types
- Ideal for use with cable retrievers/ reelers
- Power supplies using composite cable can be joined to more flexible single core cable at the connector end
- External components manufactured from impact, abrasion and chemically resistant, thermally stable polymers
- Suitable for a wide range of composite and single core 400 Hz cables
- Exterior replaceable handle/strain relief system
- IP66 & IP67 rated (filler not required)
- Exohook supplied with the PJS400

Technical information:

- Configurable bungs to suit industry standard cables
- Supplied with connector hanging hracket

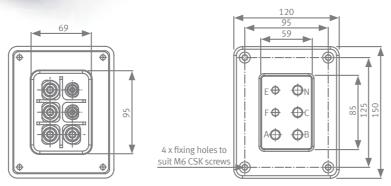
- Nominal voltage: 115/200 V,
 400 Hz
- Current carrying capacity: 450 A (power), 35 A (control)
- Current overload: 1500 A for 1 min (power)
- High-voltage test: 4000 V
- Operating temperature: -25°C to +90°C (including temperature rise)
- Weight: 1.7 kg uncabled and not filled

31



PFR400 Flanged Receptacle





All dimensions in mm



Easy connection to cable & low maintenance.

Features:

- External components manufactured from impact, abrasion and chemically resistant, thermally stable polymers
- Connector interface ISO 461 compliant
- Threaded connections to suit standard lugs M8 power, M6 E & F
- Supplied with conformal gasket
- Low profile

Technical information:

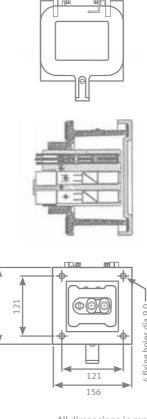
- High conductivity silver plated copper contacts
- Easy cable attachment
- Replaceable contacts
- Nominal voltage: 115/200 V, 400 Hz
- Current carrying capacity: 450 A (power), 35 A (control)
- Current overload: 1500 A for 1 min (power)
- High-voltage test: 4000 V

- Operating temperature: -25°C to +90°C (including temperature rise)
- Weight: 1 kg
- Compatibility: Mates with ISO 461-2 and MS90362 receptacles

33

28VDC Flanged Plug & Socket





All dimensions in mm

28VDC 3 Pole - Plug

Cable size mm²	Plug order ref	Single end plug front	Single end pin	Double end plug front	Double end pin
			A		
2 x 120	19/1	28711	28707	-	-
2 x 95	19/2	28712	28708	-	-
2 x 70	19/3	28713	28709	-	-
2 x 50/35	19/4	28714	28710	-	-
4 x 95/70	19/6	-	-	28717	28715
4 x 50/35	19/8	-	-	28718	28716

28VDC 3 Pole - Socket

Cable size mm²	Socket order ref	Single end socket front	Single end tube	Double end socket front	Double end tube
		A		AT .	
0.400	4.6.14	20/00	22/2/	1000	e/
2 x 120	16/1	28682	28686	-	-
2 x 95	16/2	28683	27920	-	-
2 x 70	16/3	28684	26373	-	-
2 x 50/35	16/4	28685	27089	-	-
4 x 95/70	16/6	-	-	28704	21362
4 x 50/35	16/8	-	-	28705	28706



Features:

- Cast aluminium alloy housing & lid
- Epoxy powder coated orange or black finish
- Interior compliant to ISO 461
- Assemblies complete with power & control pins or tubes
- Lid incorporates connector retaining tongue with padlocking facility
- Rated to IP54

- Single contacts can be either crimped or soldered. Double-ended contacts must be soldered
- Connector material: CSPE

Technical information: Power Components

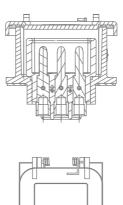
- 450 A maximum continuous current
- 1500 A for maximum 1 min

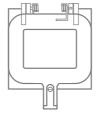
Control Components

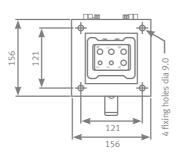
- 35 A maximum continuous current
 - All flanged plugs have a split control pin (part number 29176) and all flanged sockets have a split control tube (part number 13196)

400 Hz Flanged Plug & Socket

Type 18







All dimensions in mm

115-200VAC 400 Hz 6 Pole - Plug

Cable size mm²	Plug order ref	Front half plug assembly	Power pin	Control pin
4 x 95	18/1	28727	28377	26675
4 x 70	18/2	27299	26674	26675
4 x 50/35	18/3	28726	27884	26675

115-200VAC 400 Hz 6 Pole - Socket

Cable size mm²	Socket order ref	Front half socket assembly	Power tube	Control tube
4 x 95	10/1	28845	27920	26374
4 x 70	10/2	27298	26373	26374
4 x 50/35	10/3	27418	27089	26374



Features:

- Cast aluminium alloy housing & lid
 Enoxy powder coated grange or
- Epoxy powder coated orange or black finish
- Interior compliant to ISO 461
- Assemblies complete with power & control pins or tubes
- Lid incorporates connector retaining tongue with padlocking facility
- Rated to IP54

- Single contacts can be either crimped or soldered. Double-ended contacts must be soldered
- Connector material: CSPE

Technical information:

Power Components

- 450 A maximum continuous current
- 1500 A for maximum 1 min

Control Components

- 35 A maximum continuous current
 - All flanged plugs have a split control pin (part number - 29176) and all flanged sockets have a split control tube (part number -13196)

37

Flanged Connector Mounting Boxes



Type 27012 **Angle Adaptor Box** All dimensions in mm

IP54 rated with flanged connector installed.

Features:

- Designed for use with flanged connector Types 10, 16, 18 & 19
- IP54 rated with flanged connector installed
- Manufactured in mild steel and
- zinc sprayed, with a polyester powder coated orange or black finish
- Cuboid design with side entry allows orientation to meet installation requirements
- Type 27121 gland plate
 accommodates most cable types
 and cizes.
- Type 27121 supplied with flange connector fixing bolts
- Type 27012 supplied with fixing bolts and sealing gasket

39

All dimensions in mm



Spares & Accessories



We offer a range of spares and accessories to support our customers. To find out more or check stock availability contact us on sales@lpa-connect.com and +44 (0)1799 512800.

Spares & Accessories

Spare part	Name & description	Part No.	Spare accessory for
0000	Connector nose	54357	PDS400 PD400
	Handle assembly With screws and washers	54466	PDS400 PD400 P400 PJS400
	Black switch With fixing nut and switch cover	54469	PDS400
	Green switch With fixing nut and switch cover	54468	PDS400
	Red switch With fixing nut and switch cover	54467	PDS400
	LED lights With spring washer and O ring Red Green Yellow	54470 54471 54472	PDS400

Spares & Accessories

Spare part	Name & description	Part No.	Spare accessory for
	Switch cover Replaceable silicone switch boot	53765	PDS400
	Control tube front half assembly	54354	PDS400 PD400
	Power tube front half assembly	54355	PDS400 PD400
	90% insertion tube front half assembly	54449	PDS400 PD400 P400
	90% insertion tube switch	52544	PDS400 PD400 P400

Spares & Accessories

Spare part	Name & description	Part No.	Spare accessory for
	Exohook Hanging hook for the PDS400/PJS400 when used with the PJS400 and PD400	54657	PDS400 PD400
	Cable Guard Spiral cable guard to protect the cable harness. Inside diameter of 60mm, available in black, orange and yellow.	54822/BLK 54822/ORG 54822/YEL	All cable harnesses
	Socket protection cap DC socket protection cap	54749 29597	PDS400 PD400 P400 M1 M3
	Aircraft socket assembly kit	51722	PDS400 PD400 D400 D410 N27 P27
3	Plane Power lanyard assembly	55426	Designed to reduce the strain on the aircraft socket caused by the weight of the power cable harness.

Technical Information

NATO Stock References

Performance and dimensions of LPA Connection Systems aviation ground power supply connectors comply with BS ISO 461-1, BS ISO 461-2, BS 4G 178-2, Add BS 4G 173 Part 1 and to appropriate Ministry of Defence (Air) and NSN standards.

General assembly:

Tubes and pins are retained in moulded plastic or rubber housings by stainless steel circlips or nylon fixing pins. Front and rear housings are secured together by stainless steel fixings, thus facilitating disassembly and easy access to pins and tubes when attaching the cable. The connector is secured to the cable by two stainless steel screw clamps or by pot and bung design, providing excellent strain relief and weatherproof seal.

A heat shrink sleeve covering the cable entry and rear housing can be supplied as an option.

Front and rear housings:

Housings are moulded or machined from glass reinforced nylon, nitrile PVC or CSPE, compounds selected for their resistance to UV light, moisture, chemicals abrasion and other hazards / wear and tear associated with aircraft maintenance areas, with a temperature range of -40°C to +100°C.

Power & control pins & tubes:

Pins and tubes are machined from copper and silver plated to ensure excellent electrical conductivity. Tubes incorporate a spring mechanism ensuring positive electrical contact in accordance with ISO 461-1/BS 4G 173.

Cable termination:

Power pins and tubes:

With the exception of the Type M3 and Type 23 connectors, which must be soldered, power pins and tubes may be connected to cables by soldering or crimping. Termination guide (Ref 29273) available on request.

Control pins and tubes:

With the exception of the split design F tube and pin on 28VDC connectors which must be soldered, control tubes and pins may be connected to cables by soldering or crimping. The electrical

and load test approvals to BS 4G 178-2 & ISO 461 require the use of the appropriate crimping dies as shown in the product selection charts. Conductors under 2mm2 will require doubling over to provide a satisfactory crimped

Crimping tests have been conducted using conductor sizes shown in tables in BS 638. Oversheath dimensions are for power cables to BS 638, BS 6004 and BS 6007. Control cables are to BS 6500.

Heat shrink sleeves, supplied as standard by LPA, should be fitted over the connection and cable end of all power pins and tubes.

It is recommended that, following connection but before mating front and rear assemblies together, the rear assembly is filled with RTV silicone sealant (ACC Silicones AS1602 or AS1603) to prevent any possible moisture ingress (only on legacy connectors).

LPA Group Plc reserves the right to modify designs and specifications so as to permit the incorporation of technical developments.

5935-99-393-4883 5935-99-340-3621 P400/21L P400/21E 5935-99-495-1220 5935-99-368-1700 P400/41A 5935-99-349-7070 P400/21F P400/22M 5935-99-671-7647 5935-99-564-4321 P400/22P 5935-99-344-4526 PD400/21N 5935-99-551-2589 Type 40/2 5935-99-758-1104 Type 40/4 5935-99-192-2528 Type 40/6 5935-99-785-7295 5935-99-434-9740 Type 41/3 5935-99-203-1199 Type M1/C 5935-99-770-3267 Type M1/5 Type M1/7 5935-99-010-0617 5935-99-434-9738 Type M3/3 5935-99-244-2408 Type M3/4 998475867 5935-99-608-3168 Type 10/2 Type 18/2 5935-99-282-4558 Type 15/4 5935-99-810-3422 992586194 5935-99-461-3781 Nose moulding excluding contacts 33580 5935-99-551-0426 Power tube detachable front half 33526 Type D400/Type D410 Control tube detachable front half 33530 5935-99-498-8657 Type D400/D410 5935-99-867-8041 400 Hz protection cap Type D400/D410/Type 400/D400 5935-99-192-6707 Tube retaining peg 11945 Type 400/Type 410 28VDC power tube retaining peg 13175 Type M1/M3 5935-99-192-6693 5935-99-192-6692 28VDC control tube retaining peg 13176 Type M1/M3 Type M1/M3 5935-99-193-2920 28VDC control tube split pin type 5999-99-205-4971 Control tube Type 40/41 5999-99-117-8495 Power tube assembly 70/95mm Type M3 5999-99-528-3584 Power tube 70mm 26373 Type M1/M7 5999-99-301-2920 Power tube 35/50mm 27089 Type M1/5, Type M1/7, Type 10/1, Type 40/1 5999-99-051-8636 Power tube assembly

lpa connection systems

Light & Power House,
Shire Hill, Saffron Walden,
CB11 3AQ, UK
+44 (0)1799 512800
enquiries@lpa-connect.com

LPA Group Plc

Light & Power House, Shire Hill, Saffron Walden, CB11 3AQ, UK +44 (0)1799 512800 enquiries@lpa-group.com

LPA Channel Electric

Bath Road, Thatcham, Berkshire, RG18 3ST, UK +44 (0)1635 864866 enquiries@lpa-channel.com

LPA Lighting Systems

LPA House, Ripley Drive, Normanton, West Yorkshire, WF6 1QT, UK +44 (0)1924 224100 enquiries@lpa-light.com

www.lpa-group.com



ISO 14001 Environmental Management



AS/EN
9100
Aviation Space and
Defence
CERTIFIED

FM 759856

EMS 758363

FM 01660